



Air/Gas and Vacuum - No Problem

MR-166US, -185US, -200US Liquid-Ring Pump

Application

The MR liquid-ring pump is specially designed for pumping liquids containing air or gas.

This versatile 3A compliant pump can be used in the food, pharmaceutical, chemical and similar industries.

You'll find the pump is mainly used for CIP return applications.

Standard design

All product wetted parts including the pump casing, casing cover and impeller are build with AISI 316L stainless steel.

The cap nuts, legs and leg brackets are constructed with AISI 304 stainless steel. Other design features include EPDM rubber elastomers and a cast iron adaptor coated in zinc for improved corrosion resistance.

Shaft seal

The mechanical single seals have stationary seal rings of stainless steel AISI 329 and rotating seal rings of carbon.

Technical data

Surface finish: 32 Ra

Product wetted steel parts: Stainless steel AISI 316L.
Other stainless steel parts: Stainless steel AISI 304.
Adaptor: Mild steel grade.
Product wetted seals: EPDM (acc. to FDA).

Max. inlet pressure: 60 psi (4 bar).

Temperature range 14° F to 284° F (EPDM).

Motor

Standard C-faced, foot mounted motor according to NEMA standard. 1750 RPM. Class F.

Voltage and frequency

3~, 60 Hz, 230/460V.

Motor Sizes

166	60 Hz:	3 Hp - 1750 RPM
185	60Hz:	7.5 Hp - 1750 RPM
200	60Hz:	15 Hp - 1750 RPM

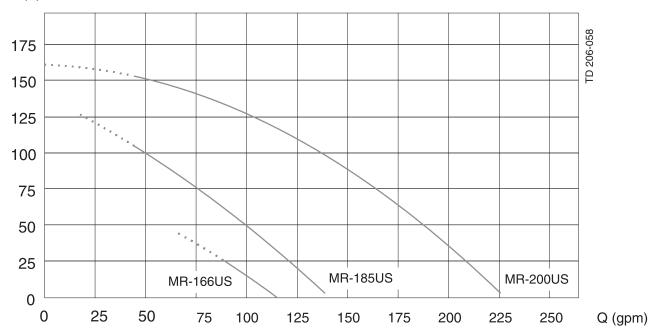


MR-185US Pump



Volumetric flow MR-166US, -185US, -200US

H (ft)



Options Equipment

- Other voltage and frequency.
- 20 Ra mechanical polish on wetted path.
- Drain in casing and cover.

Material grades

- Shaft seal with SIC/SIC is an option for the MR-185 and MR-200.
- Product wetted seals of Nitrile (NBR) or Fluorinated rubber (FPM).

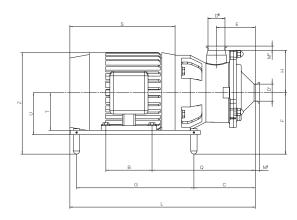
Ordering

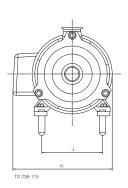
Please state the following when ordering:

- Pump type.
- Voltage and frequency.
- Connections.
- Flow rate, pressure and temperature.
- Density and viscosity of product.
- Options.

Dimensions (inch)

166US/185US/-200US





Dimensions (inch) MR-166/185US/200US 1800rpm.

Size	MR-166 US motor	MR-185 US motor	MR-200 US motor
	3Hp (182TC)	7.5Hp (213TC)	15Hp (254TC)
В	4.50	5.50	8.25
С	8.82	10.44	12.45
E	6.61	4.61	4.61
F	7.75	8.50	10.00
G	12.5	14.00	14.50
Н	5.08	6.06	6.06
J	7.75	8.75	10.25
Q	12.3	13.94	14.70
S	11.81	14.82	21.35
T	4.5	5.25	6.25
U	5.0	5.75	6.88
Z	12.52	14.07	16.35
K	11.89	13.99	17.2
L	21.6	26.18	30.07
Weight (lbs)		184	266

Note! Data for pump with legs and Sterling brand motor.

Connections (inch)

MR-166US: Inlet and outlet: 2"

D ^I 2"	Tri-clamp®	BS male
MI	0.5	1.06
M ^{II}	0.5	1.06

MR-185US and MR-200US: Inlet 3" and outlet: 2.5"

DI 3" DII 2.5"	Tri-clamp®	BS male
MI	0.5	1.06
M ^{II}	0.5	1.06

900331/3

ESE00233ENUS 0701

The information contained herein is correct at the time of issue, but may be subject to change without prior notice.

How to contact Alfa Laval Contact details for all countries

are continually updated on our website.
Please visit www.alfalaval.com to
access the information direct.



